White Paper: The Need for Harm Reduction Programs in West Virginia West Virginia Department of Health and Human Resources Bureau for Public Health November 6, 2017

## **Description of Harm Reduction Programs:**

Harm reduction programs (HRPs) are comprehensive evidence-based programs that provide a host of services to persons who inject drugs (PWID), which may include facilitating safe disposal of needles used for injecting drugs [1]. HRPs provide sterile injection equipment to PWID to decrease the likelihood of transmitting bloodborne diseases such as HIV, hepatitis B (HBV), and hepatitis C (HCV), which can be spread using shared injection equipment. HRPs provide a wide array of additional support services to PWID and others including HIV, HBV, HCV, tuberculosis (TB), and sexually-transmitted infection (STI) testing; linkage to care for PWID living with HIV and/or HCV; primary medical care; pregnancy testing, prenatal care, and linkage to contraceptive services; immunizations; TB treatment; wound care; and naloxone training and distribution [1].

HRPs are effective in reducing needle sharing among other high-risk behaviors including unsafe sex and syringe borrowing and lending. A study conducted on more than 5,000 PWID in New York City found that all HIV risk behaviors studied declined in association with increased syringe exchange attendance [2]. Other studies in New York and California have found an association between syringe exchange and a reduction or cessation of syringe sharing among PWID [3] [4], as have reviews of existing literature [5] [6]. Additionally, research shows that SSPs that do not limit the number of syringes distributed are more effective in curtailing rates of syringe sharing than programs that do [7] [8].

# Centers for Disease Control and Prevention (CDC) Vulnerability Study – Implications for West Virginia:

In late 2014, injection of prescription opioids was linked to an outbreak of HIV in Scott County, Indiana. Historically, fewer than five cases of HIV had been reported in this county; between November 2014 and October 2015, 181 persons were diagnosed with HIV in a county with a population of approximately 24,000 [9] [10]. Ninety-two percent of those diagnosed with HIV were also diagnosed with HCV [11]. As of April 24, 2015, 108 of the 112 persons who were interviewed had reported injection drug use. Like many rural counties in the United States and in West Virginia, Scott County has substantial unemployment and poverty, limited access to healthcare, and a high proportion of adults who have not completed high school [9].

The Scott County HIV outbreak led to an assessment of county-level vulnerability for rapid dissemination of HIV or HCV among PWID. A vulnerability index was applied to 2,704 counties, and 220 counties in 26 states were identified as vulnerable, including 28 of West Virginia's 55 counties. Five of the top 20 counties identified in the study are in West Virginia: McDowell, Mingo, Wyoming, Raleigh, and Logan. A July 2017 statewide survey showed that none of these counties had an HRP located within their jurisdiction. West Virginia is considered a low incidence state for HIV with less than 100 new cases reported each year, but needle sharing between HIV-infected individuals with non-HIV infected individuals could easily change the state's status.

#### Disease Burden in West Virginia:

Injection drug use (IDU) is often reported among both HBV and HCV cases. In West Virginia, reported IDU has been increasing as documented in a 2012-2015 surveillance summary that showed 30-40% of cases identified IDU as a risk factor for both acute HBV and HCV [12]. Since 2007, West Virginia has reported the highest incidence of acute HBV and ranked either first or second in acute HCV in the United States. In 2015 and 2016, the incidence rate per 100,000 persons of acute HBV in the state was greater than 13 times the national average (13.7 in 2015 and 13.5 in 2016 compared to 1 and 1.1, shown in Figure 1, Panel A). Similarly, for acute HCV, West Virginia is well above the national incidence rate at 4.8 and 5.7 times greater in 2015 and 2016, respectively (Figure 1, Panel B).

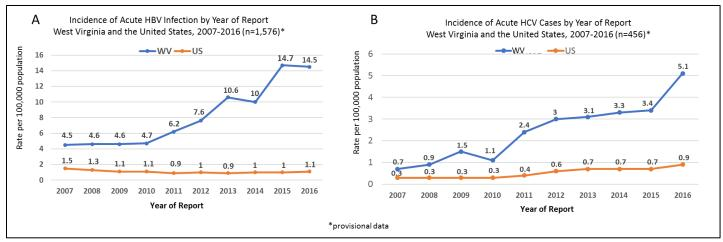


Figure 1. Comparison of incidence of acute HBV and acute HCV incidence rates in West Virginia and the United States, 2007 to 2016.

Provisional 2016 data show that the greatest burden of both acute HBV and acute HCV lie mostly in West Virginia's southern counties, which are also considered vulnerable to rapid dissemination of HCV and HIV among PWID [13]. The five counties—Cabell, Kanawha, Putnam, Raleigh, and Wood—accounted for 55% of state's acute HBV case burden. Kanawha, Mercer, Raleigh, and Wood counties accounted for 49.1% of the state's acute HCV cases.

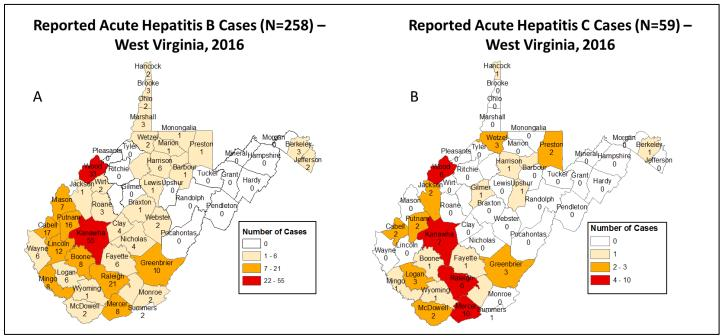


Figure 2. Prevalence of acute HBV and acute HCV, West Virginia, 2016.

Chronic HBV and HCV rates are also staggering in the state. In 2016, West Virginia reported 353 chronic HBV cases and 6,506 chronic HCV cases. Four counties reported greater than 300 new chronic HCV cases: Cabell (n=486), Kanawha (n=824), Mercer (n=340), and Raleigh (n=479).

HRPs may serve to quell West Virginia's HBV and HCV epidemics by:

- Reducing the number of needles and syringes contaminated with HBV and/or HCV and properly disposing of them
- Discouraging multiple use of needles and syringes for IDU
- Offering screening for HBV and HCV
- Linking individuals to addiction treatment, counseling and recovery so they can re-enter workforce
- Offering condoms to encourage safe sex practices
- Providing HBV vaccine

#### **Effectiveness of Harm Reduction Programs:**

There has been extensive research on the effectiveness of HRPs. Primary among public health concerns related to injection drug use is the spread of HIV, HBV, and HCV. The evidence overwhelmingly supports the effectiveness of HRPs, specifically those involving syringe exchange, in their ability to reduce unsafe injecting habits and HIV risk behaviors, reduce disease transmission, and facilitate linkage to care and treatment for PWID. Additionally, the evidence supports the cost-effectiveness of HRPs.

HRPs not only reduce syringe sharing, but have subsequently been proven to reduce HIV transmission. HIV transmission is a major concern with syringe sharing practices because the virus can live in syringes for up to four weeks [14]. Furthermore, research of PWID shows syringe sharing to be the primary risk factor for HIV infection; PWID who developed HIV were four times more likely to have shared syringes in the past year than PWID who did not [15]. The first federally funded evaluation of a syringe exchange program conducted in the U.S. found that over time, the program reduced the proportion of returned needles contaminated with HIV [16].

There is overwhelming evidence that a decline in HIV incidence and prevalence is associated with the implementation and utilization of HRPs. A study of 103 cities found that HIV prevalence declined an average of 18.6% in cities with HRPs, compared to a mean increase of HIV prevalence of 8.1% in cities without HRPs [17]. Additional studies found that HIV incidence rates significantly declined following the implementation of harm reduction services [18], and additional literature is available that demonstrates further evidence for the association between HRPs and HIV reduction [5] [6].

While evidence is limited, HRPs may also be effective in reducing transmission and prevalence of HBV and HCV. Several studies found reduced rates of HBV after implementation of harm reduction strategies [18] [19]. There is mixed evidence on the effects of harm reduction programs on HCV [18] [19] [20]; one study suggested that SSPs may be more effective at decreasing HCV transmission in conjunction with other harm reduction methods, such as bleach provision, education, and referral to treatment [21]. HBV is estimated to be between 50 to 100 times more infectious than HIV [22], meaning that deterring needle sharing can greatly prevent disease transmission. Additionally, many HRPs offer adult HBV vaccine.

According to the West Virginia Department of Health and Human Resources' (DHHR) Bureau for Medical Services, the number of Medicaid patients who have tested positive for HBV and/or HCV has increased by 2.7 times from 2010 to 2016 (Figure 3A). This equates to a 2.8 times rise in Medicaid costs to almost \$150 million in 2016 (Figure 3B) [23].

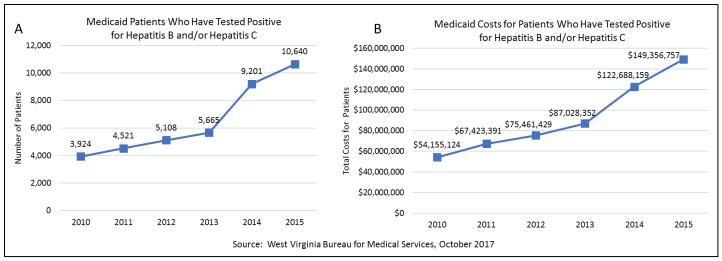


Figure 3. Counts of HBV- and HCV-positive Medicaid patients and associated costs by year, West Virginia, 2010-2015.

Harm reduction programs are cost-effective in preventing HIV, which has an estimated lifetime treatment cost of more than \$379,000 [24]. One study estimated that had HRPs been implemented at the beginning stages of the HIV/AIDS epidemic, 15-33% of HIV cases could have been prevented, saving between \$244 and \$538 million in treatment costs

between 1987 and 1995 [25]. Additional studies have estimated a cost savings between \$20,947 and \$34,278 per HIV infection averted [26] [27].

HRPs are also associated with increased entry into drug treatment and reduced injection drug use among PWID [28] [29] [6]. A study conducted in Baltimore of PWID found that attendance at an HRP was associated with entry into a detoxification program [28]. Another study in Seattle found that among PWID, those who visited an HRP were more likely than those who had never used visited one to have a reduction in injecting, to stop injecting all together, and to remain in drug treatment. The same study demonstrated that PWID who visited the HRP were five times more likely to enter drug treatment [29].

## **National Support for Harm Reduction Programs:**

In a position statement, the American Nurses Association documented its support for the availability of comprehensive HRPs to reduce transmission of HIV, which includes education, testing, referral to treatment, and access to syringe services [30]. The position statement also calls for the development of public policy to support HRPs with access to health screening and drug treatment services.

HRPs strategies are endorsed by many nongovernmental public health organizations. In July 2010, the National Association of County & City Health Officials (NACCHO) updated its Statement of Policy on HRPs to curb transmission of HIV, viral hepatitis, and other bloodborne infections. NACCHO, which comprises nearly 3,000 local health departments across the United States, endorsed a comprehensive approach based on best practices for HRPs. Recommendations to state and local decision-makers included establishing new HRPs and refining existing programs, removing social and legal barriers to clean injection equipment, increasing the availability of drug treatment services, and modifying state and local statutes, when necessary, to permit the sale, purchase, and possession of sterile injection equipment [31]. The American Public Health Association (APHA) released a policy statement on implementing a public health response to drug use and misuse that called for prioritizing evidence-based harm reduction strategies and expanding harm reduction services [32].

The National Governors Association developed and released the Compact to Fight Opioid Addiction, signed by 46 governors in July 2016. The undersigned committed to fight opioid addiction through many strategies, including pursuing overdose prevention and harm reduction strategies to ensure a pathway to recovery for those addicted [33].

### **West Virginia Harm Reduction Experience:**

HRPs are gaining ground in the state since implementation of the first program at the Milan Puskar Health Right Free Clinic in Morgantown in August 2015. As of October 2017, there are 12 HRPs in place in West Virginia (Figure 4) with more planned for implementation in the coming year. Through funding from the Substance Abuse and Mental Health Services Administration's Opioid State Targeted Response (STR) grant, West Virginia was awarded \$600,000 to support HRPs initiatives. Local health and non-local health entities were encouraged to apply for funding to support improvement and implementation of HRPs within their jurisdictions. Nineteen applicants (17 local health departments and two clinics) applied, requesting a total of \$1.7 million. Eight applicants requested funding to improve already existing HRPs, and nine applicants requested funding for new HRPs. Application review is in process. Funding will support HRPs activities through April 2018. Additional funding for HRPs through the Opioid STR grant is currently unknown.

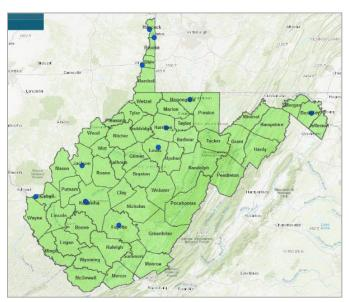


Figure 4. Distribution of HRPs in West Virginia as of October 2017.

With support from DHHR, the Cabell-Huntington Harm Reduction Program (CHHRP) began in September 2015 in response to surveillance indicators and community concerns regarding opioid overdose, overdose deaths, HBV, HCV, and neonatal abstinence syndrome (NAS). When services began, 15 clients were seen in a two-hour clinic session and demand quickly grew. In 2016, CHHRP served 1,980 clients, dispensed 300,049 syringes, and collected 232,067 syringes [34].

CHHRP administers voluntary client intake surveys which request data on insurance status, housing status, race, gender, history of substance use treatment, infectious disease diagnoses, and drug use history and habits. CHHRP reported that its returning clients are **one-third as likely as new clients to share needles**, suggesting that PWID who access the CHHRP services regularly are more likely engaged in safer injection practices, and thus reduce their risk of transmitting or contracting a bloodborne virus [34].

In September 2017, DHHR's Bureau for Public Health, Office of Epidemiology and Prevention Services (OEPS) released the *Harm Reduction Program Guidelines and Certification Procedures* [1]. This document establishes a mechanism by which entities can become certified by the state, thereby ensuring appropriate and competent standards of care across HRPs. Entities desiring state certification must file an application for certification through the OEPS Harm Reduction Program by mail. HRPs state certification commenced in November 2017. More information can be obtained at <a href="https://www.harmreductionwv.org">www.harmreductionwv.org</a>.

### **Legal Issues in Harm Reduction Programs:**

While West Virginia law does not specifically authorize HRPs, the state health officer is empowered to adopt rules and regulations to obstruct and prevent the introduction or spread of communicable or infectious diseases into or within the state (W. Va. Code § 16-3-1). Some aspects of West Virginia law may conflict with HRPs operations and may subject HRPs to potential criminal and civil liability.

Possession of any amount of a controlled substance is illegal. Hypodermic needles may contain trace amounts of a controlled substance, and possession of hypodermic needles may open HRPs to criminal liability. There are criminal prohibitions on the sale of any items, effect, paraphernalia, accessory or thing designed or marketed for use with controlled substances without obtaining a license from the state tax commissioner (W.Va. Code § 47-19-1). HRPs distribute needles free of charge making this statute inapplicable unless a prosecutor argues that the transactional exchange of one needle for another constitutes compensation for the clean needle and is thus a sale.

Additionally, the West Virginia Uniform Controlled Substances Act prohibits a person from conducting, financing, managing, supervising, directing or owning all or part of an illegal drug paraphernalia business (W.Va. Code § 60A-4-403a). A person violates this law when:

- The person conducts, finances, manages, supervises, directs, or owns all or part of a business which for profit, in the regular course of business or as a continuing course of conduct, manufactures, sells, stores, possesses, gives away or furnishes objects designed to be primarily useful as drug devices; and
- The person knows or has reason to know that the design of such objects renders them primarily useful as drug devices.

A "drug device" in this context refers to "an object usable for smoking marijuana, for smoking controlled substances defined as tetrahydrocannabinols, or for ingesting or inhaling cocaine." The law lists several applicable devices of which syringes are excluded. Even though drug devices are defined in the context of objects usable for smoking and ingesting marijuana, tetrahydrocannabinols, or for ingesting or inhaling cocaine, it is conceivable that list might be read to include syringes since they can be used to inject cocaine.

A place where drug devices are manufactured, sold, stored, possessed, given away or furnished in will be deemed a common or public nuisance. A person maintains or knowingly is associated with the nuisance is guilty of a misdemeanor, subject to a fine of up \$1,000 or up to six months in jail. The law also gives a prosecuting attorney or a citizen of the county or municipality where the nuisance is located the authority to bring a suit to abate and perpetually enjoin the nuisance. Upon a finding that the material allegations of the complaint are true, the court can enjoin the operation of the nuisance.

Finally, any property, including money, used in violation of the law may be seized and forfeited to the state. This law is directed at for-profit businesses that engage in the distribution of drug paraphernalia. It is unlikely to be applicable to local health departments or other organizations administering HRPs. However, it is conceivable that a prosecutor could assert that because a local health department bills for certain services that it constitutes a business. Although it would be difficult to show that health department is a for-profit business, entities other than local health departments that engage in HRPs may want to be prepared to assert that they are not a for-profit business.

All HRPs that include syringe exchange will want to consult with local law enforcement, particularly the county prosecuting attorney, to ensure program support and provide assurances that they will not seek to enforce any potentially applicable criminal statutes.

The uncertainty around the potential criminal or civil liability associated with operation of HRPs is an area in which the legislature is best positioned to resolve. There is the potential for civil liability. Injuries resulting from the use of a syringe obtained from a harm reduction program are likely to give rise to a lawsuit. Further, a person or the family of a person who uses a syringe obtained from a syringe exchange program and suffers an overdose may also bring a civil claim for damages.

# **Summary:**

Acceptance for HRPs in West Virginia is growing as evidenced by the increased number of HRPs across the state as well as increased participation in the state's more successful HRPs. The public health benefits are significant and are not limited to simply reducing disease transmission. HRPs help expand public health services to vulnerable populations, namely those in need of behavioral health services. HRPs also positively impact public safety in communities affected by drug abuse. They reduce the risk of needlestick injuries among first responders by providing a system for proper disposal of needles and syringes [35], as demonstrated by CHHRP. Some HRPs have kiosks on their premises that allow the public to safely dispose of injection paraphernalia. Many HRPs distribute life-saving naloxone kits and offer training on their use. Critical to successful HRPs is collaboration with local law enforcement and other stakeholders, creating a bridge between public health and a variety of community partners. As West Virginia grapples with combating the current opioid overdose epidemic, HRPs provide many tools that may help to rebuild communities overwhelmed by the social and economic effects of this public health crisis.

HRPs are playing a key role across West Virginia in fighting the opioid crisis and ensuring state residents can access treatment while reducing the likelihood of a significant and costly infectious disease outbreak, risks identified by the CDC. It is critical that the state legislature recognizes and provides protection and support to HRPs to allow the programs to remain successful.

### Bibliography:

- [1] West Virginia Department of Health and Human Resources, Bureau for Public Health, "Harm Reduction Program Guidelines and Certification Procedures," 14 September 2017. [Online]. Available: http://dhhr.wv.gov/oeps/harm-reduction/documents/harm-reduction-program-guidelines.pdf. [Accessed 26 October 2017].
- [2] D. Des Jaris, T. Perlis, S. Friedman, T. Chapman, J. Kwok and R. Rockwell, "HIV incidence among injecting drug users in New York City syringe-exchange programmes, 1990-1997," *American Journal of Public Health,* pp. 1112-1116, 2000.
- [3] D. Paone, D. Des Jarlais and Q. Shi, "Syringe exchange use and HIV risk redution over time," *AIDS*, pp. 121-123, 1998.

- [4] R. Bluthentha, A. Kral, L. Gee, E. Erringer and B. R. Edlin, "The effect of syringe exchange use on high-risk injection drug users: A cohort study," *AIDS*, pp. 605-611, 2000.
- [5] D. R. Gibson, N. M. Flynn and D. Perales, "Effectiveness of syringe exchange programs in reducing HIV risk behavior and HIV seroconversion among injecting drug users," *AIDS*, pp. 1239-1341, 2001.
- [6] A. Wodak and A. Cooney, "Effectiveness of sterile needle and syringe programmes," *The International Journal of Drug Policy*, pp. 31-44, 2005.
- [7] A. H. Kral, R. Anderson, N. M. Flynn and R. N. Bluthenthal, "Injection risk behaviors among clients of syringe exchange programs with different syringe dispensation policies," *Journal of Acquired Immune Deficiency Syndromes*, pp. 1307-1312, 1999.
- [8] T. Kerr, W. Small, C. Buchner, R. Zang, K. Li, J. Montaner and E. Wood, "Syringe Sharing and HIV Incidence Among Injection Drug Users and Increased Access to Sterile Syringes," *American Journal of Public Health,* pp. 1449-1453, 2010.
- [9] C. Conrad, H. Bradley, D. Broz, S. Buddha, E. Chapman, R. Galang, D. Hillman, J. Hon, K. Hoover, M. Patel, A. Perez, P. Peters, Pontones, P, Roseberry, JC, Sandoval, M, J. Shields, J. Walthall, D. Waterhouse, P. Weidle and J. Duwve, "Community Outbreak of HIV Infection Linked to Injection Drug Use of Oxymorphone -- Indiana, 2015," *Morbidity and Mortality Weekly Report*, vol. 64, no. 16, pp. 443-444, 2015.
- [10] US Census Bureau, "QuickFacts: Scott County, Indiana," 2016. [Online]. Available: https://www.census.gov/quickfacts/fact/map/scottcountyindiana/PST045216#viewtop. [Accessed 27 October 2017].
- [11] M. Van Handel, C. Rose, E. Hallisey, J. Kolling, J. Zibbell, B. Lewis, M. Bohm, C. Jones, B. Flanagan, A. Siddiqi, K. Izbal, A. Dent, J. Mermin, E. McCray, J. W. Ward and J. T. Brooks, "County-Level Vulnerability Assessment for Rapid Dissemination of HIV or HCV Infections Among Persons Who Inject Drugs United States," *Journal of Acquired Immunodeficiency Syndromes*, vol. 73, no. 3, pp. 323-331, 2016.
- [12] [Online]. Available: http://dhhr.wv.gov/oeps/disease/viral-hepatitis/documents/Hepatitis-Report-2016.pdf.
- [13] Office of Epidemiology and Prevention Services, Division of Infectious Disease Epidemiology, 2017.
- [14] N. Abdala, P. Stephens, B. Griffith and R. Heimer, "Survival of HIV-1 in syringes," *Journal of Acquired Immune Deficiency Syndromes and Human Retrovirology*, pp. 73-80, 1999.
- [15] D. D. Chitwood, D. K. Griffin, M. Comerford, J. B. Page, S. Lai and C. B. McCoy, "Risk Factors for HIV-1 Seroconversion among Injection Drug Users: A Case-Control Study," *American Journal of Public Health*, pp. 1538-1542, 1995.
- [16] R. Heimer, E. Kaplan, K. Khoshnood, B. Jariwala and E. Cadman, "Needle exchange decreases the prevalence of HIV-1 proviral DNA in returned syringes in New Haven, Connecticut," *American Journal of Medicine*, vol. 95, no. 2, pp. 214-220, 1993.
- [17] Health Outcomes International, "Return on investment in needle and syringe programs in Australia," Commonwealth Department of Health and Ageing, Canberra, 2002.

- [18] Y. Ruan, S. Liang, J. Zhu, X. Li, S. Pan, Q. Liu, B. W. Q. Song, H. Xing and Y. Shao, "Evaluation of Harm Reduction Programs on Seroincidence of HIV, Hepatitis B and C, and Syphilis Among Intravenous Drug Users in Southwest China," *Sexually Transmitted Diseases*, pp. 323-328, 2013.
- [19] H. Hagan, D. Des Jarlais, S. Friedman, D. Purchase and M. Alter, "Reduced Risk of Hepatitis B and Hepatitis C among Injection Drug Users in the Tacoma Syringe Exchange Program," *American Journal of Public Health,* pp. 1531-1537, 1995.
- [20] A. Abdul-Quader, J. Feelemyer, S. Modi, E. Stein, A. Briceno, S. Semaan, T. Horvath, G. Kennedy and D. Des Jarlais, "Effectiveness of Structural-Level Needle/Syringe Programs to Reduce HCV and HIV Infection Among People Who Inject Drugs: A Systematic Review," *AIDS and Behavior*, vol. 17, pp. 2878-2892, 2013.
- [21] H. A. Pollack, "Cost-effectiveness of Harm Reduction in Preventing Hepatitis C among Injection Drug Users," *Medical Decision Making*, pp. 357-367, 2001.
- [22] Centers for Disease Control and Prevention, "Hepatitis B FAQs for the Public," 23 May 2016. [Online]. Available: https://www.cdc.gov/hepatitis/hbv/bfaq.htm. [Accessed 25 October 2017].
- [23] Bureau for Medical Services, 2017.
- [24] Centers for Disease Control and Prevention, "HIV Cost-effectiveness," 8 March 2017. [Online]. Available: https://www.cdc.gov/hiv/programresources/guidance/costeffectiveness/index.html. [Accessed 25 October 2017].
- [25] P. Lurie and E. Drucker, "An opportunity lost: HIV infections associated with lack of a national needle-exchange programme in the USA," *The Lancet*, pp. 604-608, 1997.
- [26] D. Holtgrave, S. Pinkerton, T. Jones, P. Lurie and D. Vlahov, "Cost and cost-effectiveness of increasing access to sterile syringes and needles as HIV prevention interventions in the United States," *Journal of Aquired Immune Deficiency Syndrome and Human Retrovirology*, pp. 133-138, 1998.
- [27] F. Laufer, "Cost-effectiveness of syringe exchange as an HIV prevention strategy," *Journal of Aquired Immune Deficiency Syndromes*, pp. 273-278, 2001.
- [28] S. Strathdee, D. Celentano, N. Shah, C. Lyles, V. Stambolis, G. Macalino, K. Nelson and D. Vlahov, "Needle-exchange attendance and health care utilization promote entry into detoxification," *Journal of Urban Health,* pp. 448-460, 1999.
- [29] H. Hagan, J. McGough, H. Thiede, S. Hopkins, J. Duchin and E. Alexander, "Reduced injection frequency and increased entry and retention in drug treatment associated with needle-exchange participation in Seattle drug injectors," *Journal of Substance Abuse Treatment*, pp. 247-252, 2000.
- [30] American Nurses Association, "Needle Exchange and HIV," 2 April 1993. [Online]. Available: http://nursingworld.org/MainMenuCategories/Policy-Advocacy/Positions-and-Resolutions/ANAPositionStatements/Position-Statements-Alphabetically/Needle-Exchange-and-HIV.html. [Accessed 30 October 2017].
- [31] National Association of County & City Health Officials, "Statement of Policy: Syringe Access Programs to Curb Transmission of HIV, Viral Hepatitis and Other Bloodborne Infections," July 2010. [Online]. Available: http://archived.naccho.org/topics/HPDP/hivsti/policy/upload/05-09-Syringe-Access-programs-updated-7-10.pdf. [Accessed 30 October 2017].

- [32] American Public Health Association, "Defining and Implementing a Public Health Response to Drug Use and Misuse," 3 November 2013. [Online]. Available: https://www.apha.org/policies-and-advocacy/public-health-policy-statements/policy-database/2014/07/08/08/04/defining-and-implementing-a-public-health-response-to-drug-use-and-misuse. [Accessed 30 October 2017].
- [33] National Governors Association, "A Compact to Fight Opioid Addiction," 13 July 2016. [Online]. Available: https://www.nga.org/cms/news/2016/opioid-compact. [Accessed 30 October 2017].
- [34] M. E. Kilkenny, "Cabell-Huntington Harm Reduction Program Client Intake Survey Report," 2016.
- [35] "Reducing Harms from Injection Drug Use & Opioid Use Disorder with Syringe Services Programs," 31 October 2017. [Online]. Available: https://www.cdc.gov/hiv/pdf/risk/cdchiv-fs-syringe-services.pdf. [Accessed 2017].
- [36] L. Anil and A. Simmons, "West Virginia Viral Hepatitis B and C Surveillance," 2016.
- [37] L. Haddy, S. Batdorf, L. Anil, S. Blankenship, A. Simmons, L. Hunt, J. Matney, T. Light, S. Sanders, K. Oliver, V. Cunningham and W. Hoffman, "West Virginia Viral Epidemiologic Profile 2017," 2017.